



Tone2 Hi-Fi Mini Desktop DAC

Quickstart丨入门指南

Interface Diagram



Driver Installation



Install the Khadas ASIO USB driver

Download the latest driver from dl.khadas.com/products/tone2/driver

Restart your Windows PC The Khadas ASIO USB driver will activate after your PC restarts.



* Windows' default USB audio driver has high latency, low sampling rates, and does not support ASIO. For a better user experience, please install the Khadas ASIO USB driver.

Firmware Upgrade



Open the Khadas DFU Upgrade Tool Download the latest tool from dl khadas com/products/tone2/dfu tool

Download the latest Tone2 firmware

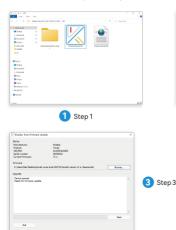
Download the latest firmware from dl.khadas.com/products/tone2/firmware

Flash new firmware to Tone2

Connect your Tone2 via a USB-C cable to your PC, and use the DFU tool to burn the new firmware.

Power off and restart your Tone2

After the firmware update is completed. Tone2 needs to be powered off and restarted to activate the new firmware.



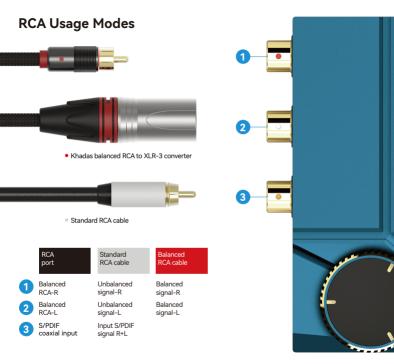


Input / Output Sources





* The 'Khadas BT Magic' Bluetooth audio receiver module needs to be purchased separately.



* Attach RCA cables first, before powering on Tone2.

Power Priority



USB-C (I2S) Linear power supply

2 USB-C (USB) Smartphone/PC/SBC

> * The USB-C (I2S) interface is not standard. Only specific cables (sold separately) can be used for linear power supplies connected to the USB (I2S) port.

Volume Knob

1 Push 2 Rotate



Action		[1] Push					[2]Rotate	
Mode	Function	Single	Double	Triple	Long		Clock	Anti-C
General	Play / Stop	*						
	Lock/Unlock			***				
	Off				*******			
	On	*						
	Erase BT record				*******			
Volume	Increase		**				С	
	Decrease		Mode switch					C
Track	Next		**				С	
	Previous		Mode switch					C
Input	Next		**				С	
	Previous		Mode switch					C
Filter	Next		**				С	
	Previous		Mode switch					5

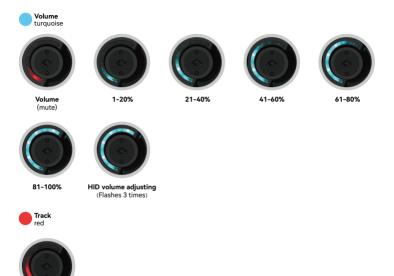
* With the external Bluetooth Module plugged-in and Tone2 powered off (USB cable with 5V power still plugged-in), long-press the volume knob for 5s to clear the Bluetooth pairing record.







* For a more detailed explanation of the RGB ring light, turn to the next page.



Track

* HID volume adjusting refers to the 'system volume' of the playback device, e.g. PC, Smartphone, Tablet.



* GPIO (I2S) input refers to input I2S signal via GPIO interface, it's only supported in the Tone2 Maker Kit.
* In 'S/PDIF' input mode, playing, pausing, skipping tracks and adjusting HID volume are not supported.







Locked (Flashes 3 times)



Power off

Why does Windows require the Khadas USB driver?

The Khadas USB driver provides ASIO support and removes the latency and sample rate conversion issue experienced with the default Windows USB driver for DACs.

What is Balanced RCA?

A new balanced audio connector standard, designed by Khadas for small form-factor desktop DACs. It is backwards compatible with standard RCA plugs and cables, more details visit https://khadas.com/balanced-rca

How do I use my existing XLR-3 equipment with Balanced-RCA?

Purchase the Khadas Balanced-RCA to XLR-3 adapter; it is a male Balanced-RCA plug connected to a male XLR-3 plug.

How do I use 'S/PDIF' input?

Attach a standard RCA cable to the orange-coloured RCA jack, and set the input mode to 'S/PDIF'. Alternatively, set the input mode to 'AUTO' and stop music playback from other sources.

How do I connect my smartphone to Tone2 via Bluetooth?

Attach a Khadas bluetooth module to the USB-C (I2S) port, and set input mode to 'I2S'.

Can the USB-C input be used with the USB-C output of Android phone?

Yes, Tone2 can be powered by most Android smartphones via USB-C.

What are the input priorities of the 'Auto' input mode?

When connecting both USB-C (USB) and S/PDIF interface in 'Auto' input mode, 'USB' input has the highest priority. When music playback over USB is stopped (you do not need to remove the USB cable), input will switch to the 'S/PDIF'.

Can I connect Tone2 to my iPhone or iPad?

Apple's iPhone does not support the Tone2. You can still connect Tone2 to your iPad using a USB-C to C cable, but the Tone2 device information will not appear on your iPad.

Does the Tone2 support native DSD decoding?

Yes, DSD512 native decoding can be enabled by installing the Khadas USB driver.

What is the voltage level of the Balanced RCA connection?

4.0Vrms for balanced RCA mode, and 2.0Vrms for standard RCA mode (single-ended).

Can I use the Tone2 to receive a signal from the TV via coaxial and send it to the amplifier via RCA?

Yes. Set the input mode as 'S/PDIF' or 'Auto', Tone2 will output to the RCA.

Can I supply power to the USB (I2S) interface using my computer, PC or laptop?

No. Please instead connect a linear power supply or battery bank to the USB (I2S) interface.

How do I adjust the HID (system) volume using the volume knob?

When Tone2 is not at or above maximum volume, turning the volume knob clockwise will increase the device's hardware volume. Once Tone2 is at maximum volume, continuing to turn the knob clockwise will cause the RGB indicator to flash turquoise 3 times. Continuing to turn the knob clockwise after this point will instead increase the HID (system) volume of your PC.

Why can't I adjust the HID volume whilst playing DSD formatted audio?

Tone2 does not support HID volume adjustment whilst playing DSD formatted audio.

Troubleshooting Guide

The Volume Knob is unresponsive and flashing full-white when I turn it.

It has been locked, triple-press it to unlock.

My Android phone can't detect Tone2, the power LED remains off, and USB-C is plugged-in correctly.

Go to 'Settings' and enable the 'USB-OTG' feature, most phones have this off by default.

My Tone2 is connected to my PC and I'm playing a song but there's no sound!

Check your computer's sound-output device, switch from 'Speakers' to the 'Tone2'. Secondly, check that your Tone2's input mode is set to 'USB' or 'Auto'.

Help! I've connected my PC to the Tone2 and the lights are on, but my computer cannot detect it!

Ensure that you've plugged your USB-C cable into the USB-C port labelled 'USB'.

I cannot hear any sound from Tone2 when playing music through the S/PDIF input.

Check to ensure that your music is not DSD formatted. The 'S/PDIF' input does not support playback of DSD music.

HID volume control does not work when playing non-DSD formatted audio and the input source is set to USB input.

Please check if there is more than one audio player running simultaneously on your playback device. In such cases, the HID volume control command will only be sent to one of the audio players. Close additional audio players, only open one audio player when using your Tone2.

Specifications | 规格参数

Balanced RCA Line-Out Performance

THD+N: 0.000126% (-118dB) DNR: 121dB Crosstalk, 200KΩ: > 120dB Noise level: 3.5uVrms Output, 200KΩ: 4.0Vrms

Single End RCA Line-out Performance

THD+N: 0.000158% (-116dB) DNR: 118dB Crosstalk, 200kΩ: >118dB Noise Level: 2.3uVrms Output, 100KΩ: 2Vrms

平衡RCA输出性能

总谐波失真加噪音: 0.000126% (-118dB) 动态范围: 121dB 串扰 (200KΩ): > 120dB 噪声: 3.5uVrms 輸出电圧 (200KΩ): 4.0Vrms

单端RCA输出性能

応谐波失真加噪音: 0.000158% (-116dB) 动态范围: 118dB 串扰 (200KΩ) : >118dB 噪声: <2.3uVms 輸出电压 (100KΩ) : 2Vrms

What's In The Box | 包装清单



Tone2 * 1pcs



USB-C Cable (Type-C to C) * 1pcs USB-C 充电线 (Type-C to C) * 1pcs



Instruction Manual * 1pcs 产品说明书 * 1pcs



Warranty Card * 1pcs 保修卡 * 1pcs

Manufacturer: Khadas Technology Co., Ltd. Tel: +86 755 2307 6626 E-mail: support@khadas.com Address: Room 2709, Floor 27, Qiancheng Center, Haicheng Road, Xixiang Street, Bao'an District, Shenzhen 生产商: 哈哈科技 (深圳)有限公司 电话: +86 755 2307 6626 邮箱: support@khadas.com 地址: 深圳市宝安区西乡街道海城路5号前城商业中心2709 www.khadas.com